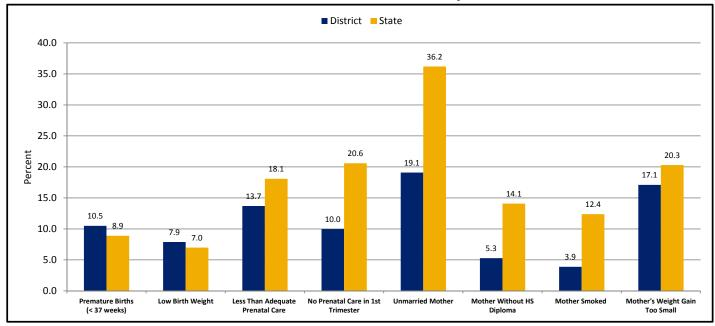


BEPHI Legislative Profile

Kansas Department of Health and Environment Bureau of Epidemiology and Public Health Informatics

Kansas House District 14 2013 Births

Indicators for Poor Birth Outcomes, by Percent



	Total for District		White Non-Hispanic		Black Non-Hispanic		Hispanic		Other/Unk
	Number	Percent	Number	Percent	Number	Percent	Number	Percent	Number
Births to District Residents	304	100.0 %	221	100.0 %	25	100.0 %	35	100.0 %	23
Premature Births (< 37 weeks)	32	10.5 %	25	11.3 %	#	NA %	#	NA %	#
Low Birth Weight	24	7.9 %	19	8.6 %	#	NA %	#	NA %	#
Less Than Adequate Prenatal Care	41	13.7 %	18	8.3 %	#	NA %	15	42.9 %	#
No Prenatal Care in 1st Trimester	30	10.0 %	13	5.9 %	#	NA %	9	25.7 %	#
Mother Under 18 Years Old	#	NA %	0	0.0 %	0	0.0 %	#	NA %	0
Unmarried Mother	58	19.1 %	26	11.8 %	8	32.0 %	21	60.0 %	#
Mother Without HS Diploma	16	5.3 %	#	NA %	#	NA %	13	37.1 %	0
Mother Smoked During Pregnancy	12	3.9 %	7	3.2 %	#	NA %	#	NA %	#
Mother Gained less than Recommended Weight	48	17.1 %	28	13.9 %	6	26.1 %	9	25.7 %	#

Legislative Profiles are part of Kansas Information for Communities

KDHE Publications --- http://www.kdheks.gov/data_reports_stats.htm

Data Query Tool --- http://kic.kdheks.gov/

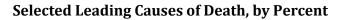
Kansas Health Matters Dashboard --- http://www.kansashealthmatters.org/.

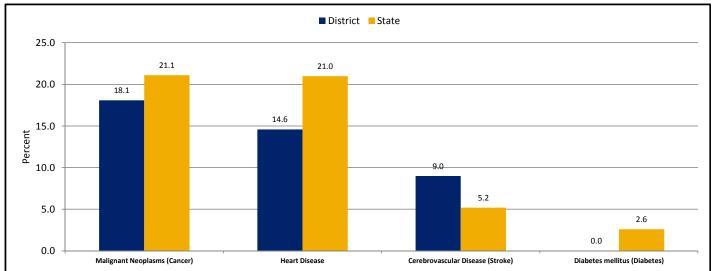


BEPHI Legislative Profile

Kansas Department of Health and Environment Bureau of Epidemiology and Public Health Informatics

Kansas House District 14 2013 Deaths





	Total for District		White Non-Hispanic		Black Non-Hispanic		Hispanic		Other/Unk
	Number	Percent	Number	Percent	Number	Percent	Number	Percent	Number
Deaths of District Residents	144	100.0 %	129	100.0 %	6	100.0 %	#	NA %	#
Age 0 - 24 Years	8	5.6 %	#	NA %	#	NA %	0	0.0 %	#
Age 25 - 44 Years	#	NA %	#	NA %	#	NA %	0	0.0 %	0
Age 45 - 64 Years	24	16.7 %	19	14.7 %	#	NA %	#	NA %	#
Age 65 - 84 Years	45	31.3 %	41	31.8 %	#	NA %	#	NA %	#
Age 85 Years and Over	64	44.4 %	63	48.8 %	0	0.0 %	#	NA %	0
Malignant Neoplasms (Cancer)	26	18.1 %	23	17.8 %	0	0.0 %	#	NA %	#
Heart Disease	21	14.6 %	19	14.7 %	#	NA %	0	0.0 %	#
Chronic Lower Respiratory Diseases	#	NA %	#	NA %	0	0.0 %	0	0.0 %	0
Cerebrovascular Disease (Stroke)	13	9.0 %	9	7.0 %	#	NA %	#	NA %	#
Unintentional Injuries	#	NA %	#	NA %	0	0.0 %	0	0.0 %	0
Diabetes mellitus (Diabetes)	0	0.0 %	0	0.0 %	0	0.0 %	0	0.0 %	0
Pneumonia and Influenza	#	NA %	#	NA %	0	0.0 %	0	0.0 %	0
Suicide	#	NA %	#	NA %	#	NA %	0	0.0 %	0

Technical Notes:

Number (#) and percent (NA) are suppressed for confidentiality when number is less than 6.

Conditions where number and percent are suppressed will not show in charts.

Race and ethnicity have been coded into mutually exclusive population groups.

Unknowns are excluded in calculating percents.

Percentages may not add to 100% due to rounding.

Full technical notes can be found at http://kic.kdheks.gov/kic2nw/Profiles/Legislative_Profile_Technical_Notes.pdf

Residence Data

Source: Kansas birth and death certificates